KEDIA ADVISORY

DAILY BULLION REPORT

- BULLDEX
- GOLD
- SILVER



Kedia Stocks & Commodities Research Pvt. Ltd.



Research Advisory | White Labelling | Digital Marketing

DAILY BULLION UPDATE

1.0

KEDIA ADVISORY

01 Aug 2024

BULLDEX SNAPSHOT

Ras

Commodity	Expiry	Open	High	Low	Close	% Change
MCXBULLDEX	27-Aug-24	17500.00	17597.00	17500.00	17588.00	0.80
MCXBULLDEX	24-Sep-24	0.00	0.00	0.00	17755.00	0.79

BULLION SNAPSHOT

Commodity	Expiry	Open	High	Low	Close	% Change
GOLD	4-Oc†-24	69456.00	69696.00	69400.00	69655.00	0.69
GOLD	5-Dec-24	69952.00	70173.00	69890.00	70143.00	0.73
GOLDMINI	5-Sep-24	69000.00	69418.00	69000.00	69375.00	0.70
GOLDMINI	4-Oct-24	69401.00	69732.00	69400.00	69689.00	0.69
SILVER	5-Sep-24	82890.00	83960.00	82890.00	83596.00	1.13
SILVER	5-Dec-24	85192.00	86050.00	85072.00	85744.00	1.11
SILVERMINI	30-Aug-24	82900.00	83980.00	82889.00	83659.00	-3.48
SILVERMINI	29-Nov-24	85156.00	86172.00	85141.00	85866.00	2.83

OPEN INTEREST SNAPSHOT

Commodity	Expiry	% Change	% Oi Change	Oi Status
MCXBULLDEX	27-Aug-24	0.80	-7.03	Short Covering
MCXBULLDEX	24-Sep-24	0.79	0.00	Short Covering
GOLD	4-Oct-24	0.69	-0.84	Short Covering
GOLD	5-Dec-24	0.73	20.61	Fresh Buying
GOLDMINI	5-Sep-24	0.70	-3.63	Short Covering
GOLDMINI	4-Oct-24	0.69	2.70	Fresh Buying
SILVER	5-Sep-24	1.13	-3.65	Short Covering
SILVER	5-Dec-24	1.11	1.92	Fresh Buying
SILVERMINI	30-Aug-24	1.16	-3.48	Short Covering
SILVERMINI	29-Nov-24	1.13	2.83	Fresh Buying

INTERNATIONAL BULLION SNAPSHOT

Commodity	Open	High Low		Close	% Change	
Gold \$	2409.94	2450.97	2403.95	2445.85	1.71	
Silver \$	28.36	29.10	28.24	29.05	2.13	

RATIOS

Ratio	Price	Ratio	Price	Ratio	Price
Gold / Silver Ratio	83.32	Silver / Crudeoil Ratio	12.81	Gold / Copper Ratio	86.27
Gold / Crudeoil Ratio	10.68	Silver / Copper Ratio	103.54	Crudeoil / Copper Ratio	8.08

Disclaimer: http://bit.ly/2ziDavw



in @kediaadvisory







Important levels for Importers/Exporters

KEDIA ADVISORY

01 Aug 2024

1.0

Important levels for Jewellery/Bullion Dealers

Raz

N.	Booking Price for Sellers	Booking Price for Buyers		Booking Price for Sellers	Booking Price for Buyers
MCX GOLD	69965.00	69345.00	MCX SILVER	84316.00	82876.00
	70175.00	69135.00		85076.00	82116.00

	Booking Price for Sellers	Booking Price for Buyers
RUPEE	83.88	83.52
KUPEE	84.10	83.30

M.	Booking Price for Sellers	Booking Price for Buyers		Booking Price for Sellers	Booking Price for Buyers
COMEX	2462.30	2437.00	COMEX	29.40	28.58
GOLD	2475.20	2424.10	SILVER	29.71	28.27

Click here for download Kedia Advisory Special Research Reports



Disclaimer: http://bit.ly/2ziDavw











Technical Snapshot



BUY GOLD OCT @ 69500 SL 69200 TGT 69900-70200. MCX

Observations

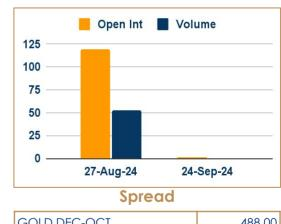
Gold trading range for the day is 69290-69880.

Gold rose driven by safe-haven demand amid fears of escalating conflict in the Middle East.

Federal Reserve signals first cut in September

U.S. private payrolls increased far less than expected in July

India's gold demand fell 5% in June 2024, but consumption is expected to improve in the second half of 2024



GOLD DEC-OCT	488.00
GOLDMINI OCT-SEP	314.00

Trading Levels

Commodity	Expiry	Close	R2	R1	PP	S 1	S2
GOLD	4-Oct-24	69655.00	69880.00	69770.00	69585.00	69475.00	69290.00
GOLD	5-Dec-24	70143.00	70355.00	70250.00	70070.00	69965.00	69785.00
GOLDMINI	5-Sep-24	69375.00	69685.00	69530.00	69265.00	69110.00	68845.00
GOLDMINI	4-Oct-24	69689.00	69935.00	69810.00	69605.00	69480.00	69275.00
Gold \$		2445.85	2481.02	2464.05	2434.00	2417.03	2386.98

Disclaimer: http://bit.ly/2ziDavw





OI & Volume

SILVER 01 Aug 2024

KEDIA ADVISORY

Technical Snapshot



BUY SILVER SEP @ 83200 SL 82500 TGT 84200-85000. MCX

Observations

Silver trading range for the day is 82410-84550.

Silver gains as the dollar index fell to the 104 level, the lowest in about two weeks.

Federal Reserve signals first cut in September

Pending home sales in the United States soared by 4.8% from the earlier month in June of 2024

ADP report showing private employers added the least jobs in six months while employment costs rose slightly less than expected in Q2.

OI & Volume



SILVER DEC-SEP	2148.00
SILVERMINI NOV-AUG	2207.00

Commodity Expiry Close **R2** PP **S2** SILVER 5-Sep-24 83596.00 84550.00 84070.00 83480.00 83000.00 82410.00 SILVER 5-Dec-24 85744.00 86600.00 86170.00 85620.00 85190.00 84640.00 SILVERMINI 30-Aug-24 83659.00 84600.00 84130.00 83510.00 83040.00 82420.00 SILVERMINI 29-Nov-24 85866.00 86755.00 86310.00 85725.00 85280.00 84695.00 Silver \$ 29.05 29.66 29.36 28.80 28.50 27.94

Trading Levels

Disclaimer: http://bit.ly/2ziDavw





KEDIA ADVISORY

Gold rose driven by safe-haven demand amid fears of escalating conflict in the Middle East. U.S. private payrolls increased far less than expected in July, but that likely is not a true reflection of a labor market that continues to moderate gradually. The Bank of Japan raised its short-term rate to around 0.25% from its previous range of 0% to 0.1% in an effort to normalize monetary settings.

India flips to premium after import duty reduction spurs demand - Gold premiums in India jumped to their highest level in a decade, as the government's move to cut import duties brought down prices to their lowest level in nearly four months, igniting a surge in demand. In India, the world's second-largest gold consumer and a major importer, dealers charged a premium of up to \$20 an ounce over official domestic prices – their highest level since 2014 – inclusive of 6% import and 3% sales levies. Last week, they were offering a discount up of \$65, the highest in 28 months. In top consumer China, dealers were offering a \$10 discount to \$2 premium an ounce on international spot prices, still hovering around a more than two-year low. This is compared with discounts of up to \$6 offered last week. In Singapore, gold was sold at a discount of \$1 to a premium of \$2.20 per ounce, while in Hong Kong, it was between a discount of \$1 to a premium of \$1.20 per ounce. Dealers in Japan sold gold at \$3 discount to par, as overseas ETF inflows drove the price higher, Tokyo-based traders said.

India's duty cut to revive gold demand after weak June quarter, World Gold Council says - India's gold demand in the June quarter fell 5% from a year ago, but consumption in the second half of 2024 is set to improve due to a correction in local price following a steep reduction in import taxes, the World Gold Council (WGC) said. The recent 9 percentage point reduction in import duty on gold, implemented before the main festival season beginning in September, is expected to revive gold demand, further supported by good monsoon rains. India slashed import duties on gold to 6% from 15%, a move industry officials said could lift retail demand and help cut smuggling. India's gold consumption in the April-June quarter fell 5% to 149.7 metric tons, as a 17% fall in jewellery demand offset a 46% rise in the investment demand during the quarter, the WGC said.

Slump in jewellery consumption hits gold demand in Q2, says industry body - Global gold demand excluding over-the-counter (OTC) trading fell 6% year-on-year to 929 metric tons in the second quarter as jewellery consumption tumbled 19% amid high prices, the World Gold Council (WGC) said. The second quarter "saw price sensitivity bite into jewellery demand and it may be a while before consumers fully adjust to higher prices", said the WGC. Gold jewellery consumption in April-June saw its weakest second quarter since 2020, when demand was feeling the worst impact of the COVID-19 pandemic, the WGC said. However, total demand including the opaque OTC trading rose 4% to 1,258 tons, marking the strongest second quarter in the WGC's data series going back to 2000. Global central banks, which actively bought gold in 2022-2023, increased purchases for their reserves by 6% to 183 tons in the second quarter.

Swiss June gold exports fall to the lowest in more than two years - Swiss June gold exports fell to the lowest level since April 2022 owing to reduced shipments to China and India, customs data showed. Switzerland is the world's biggest bullion refining and transit hub while China and India are the largest consumer markets, where demand depends on the season and is often sensitive to high gold prices. With spot gold prices up almost 20% so far this year, Swiss gold exports to China, India and Turkey fell sharply month-on-month in June, while deliveries to Hong Kong rose, the data showed.

Disclaimer: http://bit.ly/2ziDavw



NEWS

01 Aug 2024

in @kediaadvisory



Page No. 6

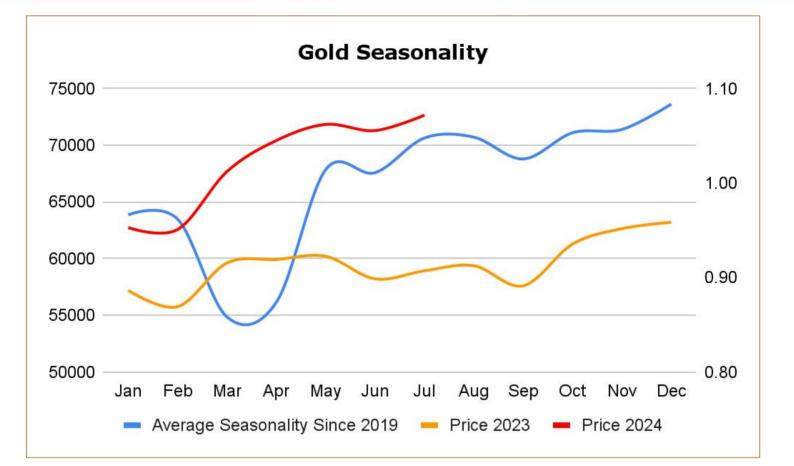
/kediaadvisory

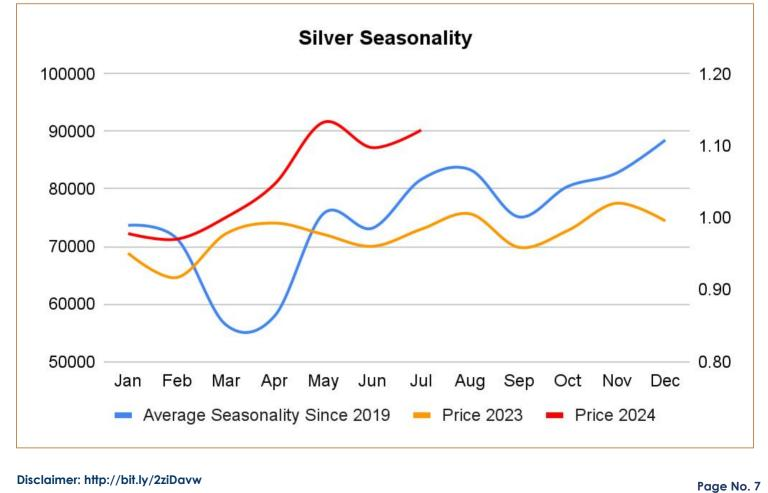
SEASONALITY 01 Aug 2024

kediaadvisory.com

in @kediaadvisory

KEDIA ADVISORY





/kediaadvisory

@kediaadvisory

/kediaadvisory

USDINR Seasonality & Economical Data KEDIA ADVISORY

USDINR Seasonality 84.00 1.03 1.00 83.00 0.98 0.95 82.00 0.93 81.00 0.90 Jan Feb Mar Apr May Jun Jul Aug Sep Oct Nov Dec Average Seasonality Since 2019 Price 2023 Price 2024

Weekly Economic Data

Date	Curr.	Data	Da	te	Curr.	Data
Jul 30	EUR	German Prelim GDP q/q	Aug	g 1	EUR	Final Manufacturing PMI
Jul 30	EUR	Prelim Flash GDP q/q	Aug	g 1	EUR	Unemployment Rate
Jul 30	USD	S&P/CS Composite-20 HPI y/y	Aug	g 1	USD	Challenger Job Cuts y/y
Jul 30	USD	CB Consumer Confidence	Aug	g 1	USD	Unemployment Claims
Jul 30	USD	JOLTS Job Openings	Aug	g 1	USD	Prelim Nonfarm Productivity q/q
Jul 31	EUR	German Unemployment Change	Aug	g 1	USD	Prelim Unit Labor Costs q/q
Jul 31	EUR	Core CPI Flash Estimate y/y	Aug	g 1	USD	Final Manufacturing PMI
Jul 31	EUR	CPI Flash Estimate y/y	Aug	g 1	USD	ISM Manufacturing PMI
Jul 31	USD	ADP Non-Farm Employment Change	Aug	g 1	USD	ISM Manufacturing Prices
Jul 31	USD	Employment Cost Index q/q	Aug	g 1	USD	Construction Spending m/m
Jul 31	USD	Chicago PMI	Aug	g 1	USD	Natural Gas Storage
Jul 31	USD	Pending Home Sales m/m	Aug	g 2	USD	Average Hourly Earnings m/m
Jul 31	USD	Crude Oil Inventories	Αυς	g 2	USD	Non-Farm Employment Change

Disclaimer: http://bit.ly/2ziDavw



in @kediaadvisory





Page No. 8

8



DISCLAIMER

This Report is prepared and distributed by Kedia Stocks & Commodities Research Pvt Ltd. Our SEBI REGISTRATION NUMBER - INH000006156. for information purposes only. The recommendations, if any, made herein are expressions of views and/or opinions and should not be deemed or construed to be neither advice for the purpose of purchase or sale through KSCRPL nor any solicitation or offering of any investment /trading opportunity. These information/opinions/ views are not meant to serve as a professional investment guide for the readers. No action is solicited based upon the information provided herein. Recipients of this Report should rely on information/data arising out of their own investigations. Readers are advised to seek independent professional advice and arrive at an informed trading/investment decision before executing any trades or making any investments. This Report has been prepared on the basis of publicly available information, internally developed data and other sources believed by KSCRPL to be reliable. KSCRPL or its directors, employees, affiliates or representatives do not assume any responsibility for or warrant the accuracy, completeness, adequacy and reliability of such information/opinions/ views. While due care has been taken to ensure that the disclosures and opinions given are fair and reasonable, none of the directors, employees, affiliates or representatives of KSCRPL shall be liable for any direct, indirect, special, incidental, consequential, punitive or exemplary damages, including lost profits arising in any way whatsoever from the information/opinions/views contained in this Report. The possession, circulation and/or distribution of this Report may be restricted or regulated in certain jurisdictions by appropriate laws. No action has been or will be taken by KSCRPL in any jurisdiction (other than India), where any action for such purpose (s) is required. Accordingly, this Report shall not be possessed, circulated and/ or distributed in any such country or jurisdiction unless such action is in compliance with all applicable laws and regulations of such country or jurisdiction. KSCRPL requires such a recipient to inform himself about and to observe any restrictions at his own expense, without any liability to KSCRPL. Any dispute arising out of this Report shall be subject to the exclusive jurisdiction of the Courts in India.

KEDIA ADVISORY

KEDIA STOCKS & COMMODITIES RESEARCH PVT LTD

Mumbai, India SEBI REGISTRATION NUMBER - INH000006156 For more details, please contact: +91 93234 06035 / 96195 51022 Email: info@kediaadvisory.com

Regd.Off.: 1, 2, 3 & 4, 1st Floor, Tulip Bldg, Flower Valley Complex, Khadakpada Circle, Kalyan-(W), Mumbai-421301